

the chosen ones | 2021




A WORLD OF HIDDEN STORIES





5 - Placebo	87 – Semih	195 – Drupl
13 - Tulip	95 – Medard	203 - SLD5
21 – Shellby	105 - Qbini	219 - MP78
29 – Modupoint LED	125 – Smart	225 – Bold
39 - Hollow	145 – Pista	231 – Dent
47 – Minude	165 – Rektor	237 – Sulfer
57 – Thimble	171 - Flat Moon	243 - Trapz
65 - K & Pupil	181 – Vaeder	251 – Duell
75 - Marbul	187 - Como Corner	

MAKING THE EXTRAORDINARY.



Immerse yourself in our new catalogue made especially for you. Do it slowly, as you travel through. Let yourself be inspired by extraordinary Modular Lighting Instruments designs. Look at the attention to detail, surprising light effects, the unusual style. Visualize each one as a functional and sophisticated luminaire that will communicate an original, elegant expression to your architectural lighting projects.





PLACEBO

Design - Jeffrey Huyghe

colours	black struc, white struc, ano black, ano bronze, ano champagne, ano sliver bronze
output*	625lm - 9W
cct	2700K, 3000K
cri	90+
dimming	trailing edge, 1-10V, pushdim, dali
-	
more info?	supermodular.com/en/placebo

Born out of sketches from the mystic mind of Modular designer Jeffrey Huyghe, the idea of Placebo quickly became a product family. Placebo isn't just one luminaire. Two shapes, each in 2 sizes, and all 4 offer 2 lighting possibilities. Placebo is a multitude of playful general lighting luminaires for residential, hospitality and small retail spaces..

Playful Placebo effect


8 models to play with! Can you even wrap your head around the trail of possibilities? Imagine a row or flock of hanging Placebos, above a dining room table or a long counter space. Alternating between up and down lights, a tube shape or a ball shape. Creating patterns galore, this Placebo effect brings pure pleasure.

A feast of mix & match

The aluminium LED unit of all models is available in white and black structure, anodised gold, champagne, bronze, silver bronze and black. If you can manage to decide on a finish, move on to choosing a tube shape or a ball shape, each in 2 sizes, with an up or downwards light effect. Also, will it be gear included or excluded? You can choose it all. How's that for modularity?

Complexity in disguise

Deceptively simple in appearance, this pendant light hides intriguing features. How can both up and down lights look so identical? Hint: the up light reveals a small hole at the top of the glass. So why then, can't we see the cable through the glass? A 3-layered, hand blown glass does the trick.


















TULIP

hue

Design - Studio Kees

versions Blossom & Bloom colours black struc black struc - gold white struc white struc - gold

lamp

more info? supermodular.com/en/tulip

E27 socket

An architectural pendant light, Tulip is the perfect couple, impossible to miss when walking into a space. Complementary, accessible and playful. Pure and basic shapes. Tulip's long stem gives it an air of elegance and adds grandeur. Its two shapes, Blossom and Bloom, boast a complementary design, and display both cosy mood light and general light.

Designed for each other

Elegant, balanced, made to fit together, Blossom and Bloom. Look closely at the clever design, and you'll notice that the top part of the body is identical in both. From the center line and down, the angles of the cups are complementary. A smooth parallel line emerges between the shapes and enhances the architectural quality of Tulip's design.

Black, white, golden inside

Tulip invites you to play with its colours. A couple in black or white structure. Experiment with many in one colour or mix them with both. Designers can add a third colour, a stunning gold finish on the inside. An irresistible glow will create a soft, warm ambience with each Tulip.

Flowers easy to handle

With its E27 socket, Tulip can be paired with LED retrofit bulbs. Go a step further and opt for connected-ready Hue bulbs that enable tunable white, coloured lights, warm dim and lots more. Bright and cool, warmer and ambient. Hue's a natural match to Tulip, as it reflects the rhythms of a flower's reaction to sunlight: open by day, closing at night. And thanks to Tulip's chalice, the bulb remains unseen, leaving its design uninterrupted.



















19





SHELLBY

Design - Jeffrey Huyghe

version	trim & trimless
colours	black struc, white struc
accessory	Shellby skin - pearly white, ano silver bronze, ano champagne, ano gold, ano bronze
output*	516lm - 8.5W
cct	2700K, 3000K, 1800K-3000K (warm dim)
cri	90+
dimming	trailing edge, 1-10V, pushdim, dali (GE)
ip	55
-	
more info?	supermodular.com/en/shellby

Shellby for general lighting and Shellby for creating mood. A clash of functions, yet the exceptional coexistence of purpose. Sun or moon? Definitely both. Powerful from above, it indisputably lights and energizes daily activities. Softer and a little to the side, it inspires calm and warmth. Shellby's playful and asymmetrical design lets you experiment with aesthetic effects that will charm the entire room.

General light and mood

Our Shellby is quite unique. It offers general lighting by day, and turns into a lovely mood maker by night. Dim it, with or without integrated warm dim, on ceilings or on walls, it's your light story to tell.

Many Shellbies

Express your space with more than one Shellby. Its asymmetrical, deeprecessed design and seemingly floating sphere add to its playfulness, and enable you to create all kinds of artistic patterns and configurations.


A personal touch of colour

Shellby skin is a decorative inlay made to easily click in Shellby's inner cup. Add a warm, cozy touch to your space by choosing from 4 anodized colours: silver bronze, bronze, champagne and gold. And for a seashell look, experiment with our new pearly white colour. As the light is on, pearly white gives a neutral white look & feel. Off, its unique finish will change to shades of purple, blue, green, and more, as you walk around the luminaire.







SHELLBY SKINS: ANO BRONZE / ANO GOLD / ANO CHAMPAGNE / ANO SILVER BRONZE / PEARLY WHITE













MODUPOINT

LED

colours	Ceiling base: black struc, white struc Marbulito: black struc, white struc Médard: black struc, white struc Minude: anodized black, anodized bronze, anodized champagne, anodized silver bronze, black struc, white struc
output*	Marbulito: 3221m - 4.4W ⁽¹⁾ Médard: 6711m - 8.5W ⁽²⁾ Minude: 6101m - 8.1W ⁽³⁾
cct	2700K, 3000K, 1800-3000K (warm dim)
cri	90+
dimming	trailing edge, 1-10V, pushdim, dali, casambi
-	
more info?	supermodular.com/en/marbulito-jack

e into? supermodular.com/en/marbulito-jack supermodular.com/en/medard-jack supermodular.com/en/minude-jack supermodular.com/en/ceiling-base-jack Changing luminaires, without changing anything. If that makes any sense it's because of our newly redesigned Modupoint LED. Unique in our product families, Modupoint is a stand-alone, easy-to-install light system. A surface-mounted ceiling base with power points welcoming a playful variety of plug-in lights and heights.

Miniaturization for everyone

For spaces where creating a lighting expression with miniaturized design was not possible before, Modupoint LED makes it possible now. With the ceiling base hiding the gear in one neat package, possibilities open up for our charming Marbulito & Médard in black or white structure, and Minude in all its rich colours.

Plug, plug, plug and play

The ceiling base is available in 2 rectangle-shape sizes, with 2 or 3 outlets, and in a circular shape with 3 outlets. In addition to the 3 miniaturized designs, Modular offers the option to add thin extender sticks to adjust the length of the lights and play with levels. All components can be changed or added.

Connected-ready, ready for life

Now, with so many lights, heights, colours and styles, we couldn't skip the option of adding a dimming system. Modupoint's ceiling bases can be fitted with different dimming protocols: Tre dim, 1-10V, DALI and Casambi, a powerful connected system that gives users the option to control smart lighting and transforms Modupoint LED into a true light for life.





CEILING BASE ROUND FOR 3X JACK

CEILING BASE FOR 3X JACK

MODUPOINT LED STICK 10/20/30CM










MARBULITO JACK CEILING BASE FOR 3X JACK
























HOLLOW

Design – James Van Vossel

versions	adjustable trim & trimless
colours	white struc - white struc black struc - black struc black struc - gold black struc - white struc gold - gold
output*	476lm - 8.5W
cct	2700К, 3000К
cri	90+
optics	<i>30</i> °
dimming	trailing edge, 1-10V, pushdim, dali (GE)
adjustability	h 360° v 90°
-	
more info?	supermodular.com/en/hollow

For designer James Van Vossel, it was time to rethink pure, simple forms. That's when the tube came in. And out. His creation, Hollow, reignites the excitement and mystery surrounding this classical shape. How does it work? Where's the light coming from? Lit or dark, open or closed. A symphony of opposites, Hollow is the luminaire that works with you. Adjustable and versatile. For spaces that welcome intrigue and personality.

Design that pops

Hollow expresses itself as you interact with it. It's playful and loves a good mystery. One design, invisible and visible. In one way, its integration makes it hide, being one with the environment, showing nothing but glowing cavities. In its other positions, Hollow complements ceilings or walls, a slight extension of the surface, casting light in an ocean of space. Hollow is a surprise and won't be revealed until you touch. Needless to say, the shy need not apply.

Present, not present

Rediscover light with Hollow's marvellous, unusual adjustability. Hollow's smooth rotation system slides open to let you choose a 90°, 60° or 45° angle, or anything else in between. A powerful beam comes out one end, and a glow can be seen from the back side, reflecting off the inner curve of the cup. When completely horizontal, Hollow offers a discreet, ambient light emanating from each end of the tube. Designers can play with different light effects to change the ambience.


Colours to caress

Experiment with colours and use the cup's inner glow as an additional light source. Gold for a warm, cosy mood maker. White, for a decisive indirect light effect. Black, for a stronger presence, but with softer, indirect light.





the chosen ones














MINUDE

versions	semi-recessed semi-recessed suspension track 48V 1L/2L & track 48V suspension jack & jack suspension
colours	anodized black, anodized bronze, anodized champagne, anodized silver bronze, black struc, white struc
output*	686lm - 8.1W
cct	2700K, 3000K
cri	90+
optics	<i>30°</i>
dimming	trailing edge, 1-10V, pushdim, dali (GE)
adjustability	h 360° v 90°
-	
more info?	supermodular.com/en/minude

Our miniature spot is an extremely simple cylinder-shaped light fixture with a lot to show. Endless applications, a variety of rich colours, phenomenal yogic flexibility. A deep-recessed light source for a glare-free light effect. To express a refined and minimalistic look & feel on walls or low ceiling executions, on high ceilings in its stand-alone suspended variant. Or go for more than one Minude, on our Pista track or Modupoint LED jack system, as spot lights or suspended. This little spot will make a big impression.

Pure form, rich colours

The pure cylindrical shape with a thin, sharp edge and curved inner side hovers stylishly from a thin 2m matte black cable. Showing off its 6 rich colours – black ano, champagne ano, bronze ano, silver bronze ano – achieved by anodization, and two additional colours, powder painted black and white structure. All variants have a matte black back side.

Quality lens and light

Minude's light quality will not be outshined by its minimalist design, however. Its beautifully concentrated light beam projected from a deep-recessed LED light source, provides a pleasant light output. Its sophisticated lens technology is well protected by the inner edge snuggling right up to the glass lens.































THIMBLE

Design - Jeffrey Huyghe

versions	fix & adjustable trim & trimless
colours	ano black, ano bronze, ano champagne, ano gold, ano silver bronze, black struc, white struc
output*	667lm - 8.1W
cct	2700K, 3000K
cri	90+
beam angle	30°
adjustability	h 360° v 30° (adjustable version)
dimming	trailing edge, 1-10V, pushdim, dali (GE)
-	
more info?	supermodular.com/en/thimble

Thimble evokes minimalism, surprise and technology all at once. Subtle curves, slightly revealing colours if desirable, high-quality lens and LED. For high-end residential or hospitality settings. This versatile, elegant architectural downlighter will bring pure design, sophistication and definition to any space without stealing all the attention.


Bare essentials reveal a sophisticated design

Thimble's composition emphasizes that elegance lies in pure form. A minimalistic, curved design, with a deep-recessed and glare-free light source. Thimble's clean, ultra-thin flange or trimless execution will go unseen in the quietest of spaces.

A low-key execution with a little more


For light expressions that should be discreet but show that little extra, designers can find the perfect compromise with Thimble's long list of anodized colours. This desired, enhanced effect can be created on any ceiling application.








the chosen ones











K & PUPIL*

*Design — Bleijh

versions fix (K72) & adjustable (Pupil, K77) accessory K-set colours black struc, white struc, donkey grey struc (K72/K77 only) output* Pupil: 478lm - 6.4W K72.714/m - 9.2W K77: 714lm - 9.2W 2700K, 3000K, 1800K-3000K (warm dim) cct cri 90+ 25°. 40° optics dimming trailing edge, 1-10V, pushdim, dali (GE) adjustability h 360° v 60° (Pupil) h 360° v 30° (K77)

more info? supermodular.com/en/pupil supermodular.com/en/k72 supermodular.com/en/k77-adjustable supermodular.com/en/k-set Nothing short of the unexpected, Pupil is full of surprises and contradictions. Using nature as his muse, Dutch designer Basten Leijh created this organic, quirky shape: the downlighter that does the opposite. And there's more contradiction than meets the eye. Pupil doesn't blend, but fits right in. A perfect match with our K family member, K-set 72. How's that for modular?

Standing out


Small and curvy, the oval shape ends abruptly, cut off at an angle. An organic design inspired by the curious eyes of a crab; Pupil is not for a discreet expression. The unexpected direction of the light beam will grab attention. For a light beam pointing straight down, tilt the housing slightly up. For a 30° beam angle, point the housing straight down. Tilt the body 30°, and you have 60° light orientability for a wall-wash effect.

Fitting in

Just as this new design fits perfectly with the miniaturization trend, Pupil fits right in the palm of your hand. Pupil's playful design is additionally complemented by a brilliant show of modularity. It works wonders with our established, iconic K family, our firstever adventure into technical architectural lighting. Thanks to K-set 72's openings, Pupil settles in snuggly inside as alternative to a K-72 spot. Or, a duo, trio or even a quartet of Pupils, all in one plate!

Combining contradictions

Bring an extra touch of fun to a K family picnic. Create an installation of 2x, 3x, or 4x recessed K72 downlighters combined with playful Pupils sticking out of the ceiling. By pairing Pupil with spots, you can create a new fixture with both fixed and adjustable light sources and illuminate special places in high-end residences, hospitality environments and small boutiques. With K-set, or as standalone, Pupil's gear is recessed in the ceiling. Nothing but an inquisitive little eye will radiate warm light.




























MARBUL

Design - Jeffrey Huyghe

recessed - 11, 21 versions surface - 1L, 2L, 3L suspended - 1L track 48V surface/suspended - 1L to be combined with magnetic reflector black struc, donkey grev struc, white struc colours 748lm – 9.3W (per lamp unit) output* 2700K. 3000K cct cri 90+ 10°, 25°, 40° optics dimming trailing edge, 1-10V, pushdim, dali (GI/GE) adjustability h 360° v 45°

more info? supermodular.com/en/marbul supermodular.com/en/marbul-recessed supermodular.com/en/marbul-suspension

Marbul is an ideal choice for both residential and hospitality projects. Direct light with a simple twist of the lamp units, each with its own dedicated LED module. The elegant wall and ceiling luminaire presents a re-engineered design. With Marbul also available for our Pista 48V track system, the family is getting happier and warmer. All Marbuls include the option to interchange magnetic reflectors in aluminium, champagne or gold colours. Add warm dim technology to fine tune the mood even more.

Asymmetry rules

The elegant surface-mounted luminaires enable you to direct light with a simple twist of each lamp unit. Thanks to Marbul's streamlined driver box, the 1, 2 or 3 spheres appear to float against the ceiling. The unique magnetic coverplate keeps screws and wires neatly out of sight.

All-round sophistication

Marbul recessed is characterized by a thin trim of 5mm through which 1 or 2 spheres appear to hang gently from the ceiling without any visible attachments. Adjustability remains the same: lamp units can be rotated 360° and inclined approximately 45°.

Adding more dynamism to an original


Marbul suspension comes with a particularly thin, matte black cable and a fixed or adjustable sphere. Choose a gold, champagne or aluminium reflector to pimp your desired light effect. The adjustable version features a small cap that can be used to incline the sphere by approximately 45° to highlight specific elements in a room, and the cable itself can be rotated around 360°.






























SEMIH

hue

Design - Jeffrey Huyghe

versions 2 sizes: 61mm, 86mm surface mounted track 230V (61mm) to be combined with magnetic reflector (61mm) black struc, white struc colours 61mm⁻ 704lm - 11W output* 86mm: 1520lm - 19W 2700K, 3000K, 1800K-3000K (warm dim) cct cri 90+ optics 15°, 25°, 40° dimming trailing edge, 1-10V/pushdim, dali (GI) adjustability h 355° v 70°

more info? supermodular.com/en/semih supermodular.com/en/semih-61 Inspired by the yin-yang symbol, a sinuous 2mm S-shaped line divides Semih in two equal, complementary parts: the hard, solid part mounted to the ceiling and the soft, round lamp housing emitting light. Semih is exceptionally easy to install, thanks to strong mounting magnets. Now in two sizes, Semih is an award-winning luminaire with positive, directed energy.

Flexibility par excellence


Semih's flexibility is an integral part of its design. Closed, a sober downlighter with an air of mystery. As the bottom part slowly twists open, it reveals a soft light that flows with movement illuminating the surroundings. Turn it horizontally up to 355°, and tilt it vertically up to 70° on either side. Highlight objects that tell a story or special places that tell a dream.

Two sizes, many spaces

Semih comes in two sizes, ø86 and ø61. The original Semih, whose size and performing light were originally designed for multifunctionality in retail and hospitality, offers various types of light accents. Semih 61's application opens itself further to residential settings and small boutiques, where more subtle lighting is suitable. Thanks to a powerful magnetic plate in the ceiling, installation is clean and easy, without any visible screws. Semih 61 also fits on our 230V track rail system.

Installation made easy


Installing Semih is a breeze, requiring no visible screws. Just mount the ceiling panel to the ceiling and let the powerful magnets do their job. The reflectors, too, are clicked on a magnetic inner panel, facilitating replacement. What's more, as all the gear is integrated into the fixture, Semih can be smoothly connected to a 230V standard wiring during renovation works.






the chosen ones


















MEDARD

Design — Bleijh

versions	desk surface mounted semi-recessed (stretched) recessed track 48V & track 230V jack
colours	black struc, white struc
output*	42: 948lm – 11.5W 70: 1261lm – 16.2W
cct	2700K, 3000K
cri	90+
optics	25°, 40°
dimming	trailing edge, 1-10V, pushdim, dali (GI/GE)
adjustability	h 355° v 360° (not for Médard recessed)
-	

more info? supermodular.com/en/medard

It's the stick insect that inspired the Dutch design agency Bleijh for the creation of Médard. Highly flexible thanks to its orientable head, Médard can sit still as a standalone on a desk, or on the ceiling. In its miniature form, it looks graceful on its own, on a ceiling or as part of our Pista track or our redesigned Modupoint LED jack system. Médard even comes with a stretched neck supporting 1 or 2 light units.

Table, ceiling, wall or track?

First, it was one sleek design. Modularity and fun ensued. From a table lamp, to more subtle surface-mounted and recessed ceiling applications. Add lovely wall versions and a playful track variant, or plug it in our easy-to-install Modupoint ceiling base with or without extender sticks, and you've got yourself full-blown modularity.

Matching sizes, matching rings

Médard 42 is the minimalistic member of the family, gracing walls or ceilings as a standalone, or sliding playfully as a smaller spot for our Pista track (48V) and our redesigned Modupoint. Médard 70 is a solid eye-catcher as a track spot (230V). And of equal diameter, Médard ceiling beautifies spaces as a surface-mounted and recessed luminaire.

More lights, more spaces


Médard opens itself up to welcome more light. Médard stretched comes in two adjustable tube lengths: 300mm and 500mm and can support two light units. What's the opposite of stretched? Médard's distinctive and charming rounded edge is all you see with Médard recessed (ø42 and ø70). The matte black inner ring, same in all variants, combats glare and promotes a homogenous look.




























QBINI

hue

Design - Florent Courier

versions	1L, 2L, 3L, 4L fix or adjustable to be combined with Qbini (trimless) frame or Qbini surface box
colours	black struc, gold, white struc
output*	424lm – 4.3W (per lamp unit)
cct	2700K, 3000K, 4000K 1800K-3000K (warm dim)
cri	90+
optics	25°, 40°
dimming	trailing edge, 1-10V, pushdim, dali (GE)
adjustability	h 350° v -30°/+30° (Qbini adj.)
ip	55
-	
manua infa?	a va avaa ali dawaa aa ka a kabiai

more info? supermodular.com/en/qbini supermodular.com/en/qbini-frame supermodular.com/en/qbini-trimless-frame supermodular.com/en/qbini-surface-box A portmanteau of 'cubic' and 'mini', Qbini introduces modular, miniature, recessed LED lighting solutions to residential and hospitality venues and boutiques. Qbini allows to effortlessly express a unique lighting concept in every project. Available in a load of shapes, frames, colours and accessories, Qbini combines choice with exclusive design and high-quality lighting technology.

Small in size, great in light quality

Our smallest recessed portfolio at 44mm square, Qbini's patented pressin, press-out technology makes installation simple, no screws required. Despite being sources of illumination, each Qbini unit has a tactile, preciselymachined appeal that fits in the palm of the hand.

Endless combinations

Qbini can be combined with 2 different frames: with or without a trim. Both of them are available in 1x, 2x, 3x or 4x lamp configurations. Its new surface box gives you even more choice! Mix, match and create your preferred configuration.

Patented precision

Qbini's patented press-in, press-out technology makes it a breeze to install. The family's small size, cutting-edge design and dual positioning options (recessed or deep recessed) add a modern yet cosy touch to any intimate space.




QBINI GENERAL





the chosen ones
















QBINI ROUND TAPERED QBINI SURFACE BOX


















QBINI ASY, QBINI SQUARE IN PRIVATE RESIDENCE, ZUIDSCHOTE (BE)







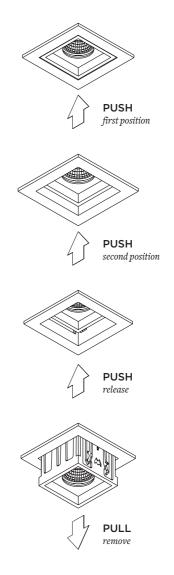
QBINI ROUND TAPERED (DEEP RECESSED) QBINI TRIMLESS FRAME



Patented precision


Qbini's patented press-in, press-out technology makes installation simple, no screws required.

The portfolio's small size, cutting-edge design and dual positioning options (recessed or deep recessed) add a modern yet cosy touch to any intimate space.


















<image><image>

MEINI ROUND IN GBINI SURFACE BOX





SMART

hue

SMART

versions	3 designs: Cake, Kup, Lotis - fixed & adjustable 4 sizes: ø48, 82, 115 & 160mm
accessories	mask - 1L, 2L surface box - 1L, 2L surface and suspended tube - 1L wall tube - 1L, 2L ball - 1L
colours	black struc, gold, white struc, alu brushed
output*	48: up to 303lm – 4.3W 82: up to 994lm – 13.4W 115: up to 1908lm – 23.6W 160: up to 4721lm – 49.7W
cct	2700K, 3000K, 3500K, 4000K, 1800K-3000K (warm dim)
cri	90+
optics	15°, 25°, 40°
power supply	350mA, 500mA, 700mA, 900mA, 1050mA, 1200mA, 1400mA (depending Smart type)
dimming	trailing edge, 1-10V, pushdim, dali (GE)
adjustability	h 355° v 25° (Smart adj.)
ip	20 & 55
-	
more info?	supermodular.com/en/smart-cake supermodular.com/en/smart-kup

supermodular.com/en/smart-lotis

Designers can stay up all night trying all sorts of things with Smart, Modular's most versatile range of architectural lighting. Mix and match, from a mosaic of shapes, sizes, colours and mounting options, and create a playful installation while maintaining a consistent look and feel. The Smart choice for any application.

3 designs that multiply


Smart's 3 designs are already a party for designers. Fun, curvy shapes, small and charming. Double the fun, Lotis, Cake and Kup come in fixed and adjustable versions. Adding colour to double fun, all variations are available in black structure, white structure and a warm, golden finish, and can further be combined with all Smart accessories. How's that for a party?


Limitless combinations

A list of accessories lets you play with shapes and depth. Smart mask is the opportunity to play with round lights surrounded by a square or rectangular shape. Smart box adds dimension by protruding from the ceiling, hugging any of the 3 designs in any of 3 the colours. Smart tubed, suspended, surface-mounted on the wall or ceiling, gives depths to the circular design, emitting down/up light. Smart tubed 82 slides in elegantly as one of our newest accessories for our 230V track rail system.

Join the ball

The accessories list marches on. The latest, Smart ball, flaunts a bubbly, spherical shape, available in two sizes: Smart ball 82 and Smart ball 115. In white or back structure, it hangs gracefully from a thin matte black suspension cable. As with the other accessories, combine Smart ball with a differently coloured light in any of the 3 designs, for a little contrast and fun.




















131


























SMART KUP WITH SMART SURFACE TUBED PRIVATE RESIDENCE, SCHILDE (BE) BERT HERMANS


-

0

0











hue

PISTA

versions	LED linear / LED linear flaps: 500, 1000, 1500, 2000, 2500mm LED linear spots Marbulito (suspension) Médard Minude (suspension) Smart surface tubed (suspension) 48
track profiles	surface, suspended (up/down), recessed (trimless/flange)
colours	black struc, white struc, anodized black, anodized bronze, anodized champagne, anodized silver bronze
output*	LED linear (1000mm): 1033lm – 17W LED linear flaps (1000mm): 1274lm – 17W LED linear spots: 796lm – 8W Marbulito: 332m – 6.5W Médard: 727lm – 10.5W Minude: 686lm – 10.5W
cct	2700K, 3000K, 1800K-3000K (warm dim)
cri	90+
dimming	1-10V, dali
-	
more info?	supermodular.com/en/pista-magnetic-track

Pista is the ultimate in modern aesthetics, introducing thinner, slimmer magnetic track rails, even smaller light fixtures and ultra-thin cables. But Pista isn't just about miniaturization, it's also about personalization. Designers can create unique configurations and play with different modules on single or multiple track rails in different lengths, light effects and colours.

Functional LED, infinite lines

Different LED modules, entirely different effects. A beautiful general light line with a powerful lumen package. A subtle Night Light for pure design, and more ambient, intimate lighting. A surprising module flaunting a trail of tiny & impressive LED spots (8x, 16x), creating accents when desired. All modules can be integrated seamlessly, flush with the surface. Also, for a slight, glare reducing effect, a new linear module with thin flaps on either side can join your project.

One spot, two spots

Integrate dynamic accent lighting with linear LED by subtly inserting minimalist spots. Marbulito's lens gives a nice sharp round light contour, while Médard's reflector renders a softer circle of light. For more variation, both Marbulito & Médard are available as twin light units, decreasing the space between two lamps. Marbulito suspended is also available with a two-metrelong cable, for creative executions on high ceilings.

On track, on cable

Our beloved Smart 48 Tubed track and track-suspended can be combined with a 48V track adapter on the Pista rail track. Choose between Smart 48 and Smart 48+, and any of 3 light options: Cake, Kup or Lotis. Minude joins the party with its rich anodized colours. As a single 48V track spot or a twin lamp unit with phenomenal yogic flexibility, or as a suspended track spot, adding grace and dimension to your expression. Finally, Marbul for Pista enters the scene. With its bigger volume, Marbul enhances the presence of our slender 48V track system.




































MARBULITO TRACK 48V PISTA TRACK 48V LINEAR LED PISTA TRACK SURFACE PROFILE






































REKTOR

Design — Couvreur & Devos

versions	Rektor GI - 1L, 2L Rektor recessed GE
colours	Rektor GI: black struc-brushed alu, black struc-chrome, black struc-smoked bronze, black struc-black struc white struc-brushed alu, white struc-chrome, white struc-smoked bronze, white struc-white struc Rektor recessed: white struc, black struc
output*	1234lm – 16.25W (per lamp unit)
cct	2700K, 3000K, 3500K, 1800K-3000K (warm dim)
cri	90+
optics	25°, 40°
dimming	trailing edge, 1-10V, pushdim, dali (GE)
adjustability	h 360° v -90°/+90°
-	
more info?	supermodular.com/en/rektor

With a name derived from the Latin word for "ruler", the Rektor range of LED lighting has every quality of a leader. Winner of the 2014 Henry Van de Velde design award, Rektor showcases the distinguished effects of right angles, accented light direction and no visible wires.

Hidden ingenuity

The unique feature of Rektor is that all the technical workings are concealed within the fixture. The innovative tilting technology allows you to rotate the LED head through 360°, as well as adjusting it upwards or downwards through 90°. All without a single wire being visible.










REKTOR PRIVATE RESIDENCE, ENKHUIZEN (NL) CLAIRZ INTERIOR DESIGN







hue

FLAT MOON

Contemporary architectural projects love a minimalist, slim lighting design. Modular has risen to the challenge by developing a new proprietary LED PCB solution for a more homogeneous light surface. The first luminaire to integrate the new component is Flat moon, a stylish, reduced height fixture (78 mm) that distributes a soft, yet functional light. Office-compliant when combined with one of the prismatic diffusers, it is also a perfect fit for public spaces, hotels, restaurants or retail environments.

A piece of the night sky in your space

Bring the breath-taking subtlety of a lunar eclipse indoors – in the form of our Flat moon eclips lighting fixture. This enchanting ring-shaped luminaire distributes soft yet functional light. Flat moon eclips has a high, powerful lumen output, but less than the Flat moon. As it illuminates without overwhelming, Flat moon eclips is also suitable for residential spaces.

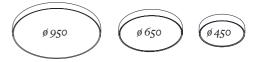
versions	3 sizes: 450/470, 650/670, 950/970 2 designs: Flat moon, Flat moon eclips
colours	black struc, white struc
output*	450/470: 2546lm – 29.4W 650/670: 6232lm – 62W 950/970: 13559lm – 129W
cct	2700К, 3000К, 4000К
cri	90+
dimming	1-10V/pushdim/dali (GI)
-	
more info?	supermodular.com/en/flat-moon supermodular.com/en/flat-moon-eclips



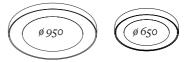
Exceptionally versatile

Flat moon can be either surface-mounted, recessed or suspended (with two types of suspension kits for either down or up/down lighter).

FLAT MOON



FLAT MOON ECLIPS






































hue

Design - Gerd Couckhuyt

versions	Vaeder Vaeder suspension
colours	black struc-black, black struc-white, donkey grey struc-black, donkey grey struc-white, white struc-black, white struc-white
output*	2245lm - 36W
cct	2700K, 3000K, 4000K
cri	90+
dimming	dali/pushdim/1-10V (GI)
-	
more info?	supermodular.com/en/vaeder


With a name derived from the English verb 'to evade', it is clear from the start that Vaeder will be miles ahead of anything average. This fixture feels equally at home in an energy-efficient, ergonomic office environment and in a home office. Its characteristic honeycomb structure in combination with a wafer-thin diffuser minimizes glare, whilst Vaeder's ground-breaking LED technology results in an energy-efficient and high-performance office fixture.

Otherwordly

Vaeder can be supplied either surface-mounted or as a pendant. For surface mounting, it is positioned a small distance from the ceiling, which gives it a lighter look, as if floating against the ceiling. In its pendant version, Vaeder's soft curves create a futuristic fixture that appears to be hovering out of another dimension. The fixture's suspension height can be modified using a new adjuster system.

UGR16

Because of its unique design consisting of one LED source and three optical components, this luminaire provides bright and glare-free light with an optimal UGR value of 16. This makes Vaeder a perfect LED alternative to office luminaires with the traditional fluorescent T5/T8 lamps.













COMO CORNER

Design - Dirk Wynants

versions straight & curved colours white struc (paintable cover) output* up/down 1m: 1760/m/m cct 2700K, 3000K, 4000K cri 90+ dimming non-dim, 1-10V, dali, casambi more info? supermodular.com/en/como-corner

configurator.supermodular.com

Especially conceived for renovation projects and a vibrant desire to keep installation simple, Como Corner bears no resemblance to anything in our profile families. Designer Dirk Wynants created this linear lighting solution with soft, indirect light, and an extremely subtle expression, with the purpose of confirming that challenging spaces can have beautiful light too.

So simple, so easy


This surface-mounted linear lighting solution poses no challenge to install on the wall or ceiling, where electrical outlets are limited, and where ceiling height is within easy reach. A simple aluminium extrusion fixed to the surface, 1 or 2 quality LED strips and a cover, custom-cut up to a maximum length of 4 meters.


Corners of light


Como Corner can emit light from 1 or 2 sides. Place it horizontally between the ceiling and wall, and it offers the options of indirect light on the ceiling, a wall-wash effect, or both. Or try it again horizontally, but at any level, to show up and/or down light. Position Como Corner vertically in the corner, where two walls meet, for a lighted corner space.


Welcome visual comfort


Our connected-ready profile is a new development in visual comfort. Its integrated Casambi module makes Como Corner's light a contributor to a person's well-being. Light levels to match time of day, light uniformity and indirect light (thus no glare), all contribute to Como Corner's inevitable popularity.

















DRUPL

versions Drupl 70 (surface, suspended) Drupl 70 flange (recessed) Drupl uplight finishing curved, sharp, straight profiles white struc, black struc, anodized matt colours black, anodized gold, anodized alu output* 910lm - 9W (per LED line) 2700K, 3000K, 4000K cct cri 90+ optics lens technology 50°, 80° dimming 1-10V, pushdim, dali (GI)

more info? supermodular.com/en/drupl-70-curved supermodular.com/en/drupl-70-sharp supermodular.com/en/drupl 70-straight

configurator.supermodular.com

Inspired by the effects of sunlight through droplets of water, Modular's Drupl portfolio is named after the Dutch word for 'drop'. New advances in luminary technology make Drupl the perfect continuous lighting solution for offices, where high-quality light and anti-glare qualities are key to comfort and productivity.

Cutting-edge optical lighting

Drupl combines the benefits of unique optical lenses over highly-performant LEDs producing light at a quality of CRI90 or greater with elegant design that will transform any professional space. Available in a wide range of colours and shapes. Drupl's flange guarantees an attractive, streamlined and advanced recessed install.

2700K colour option added

So that you can bring the most beautiful, natural and highest quality light into your space, Modular has upgraded the technology of many of our prominent linear lighting solutions. Fortimo LED Lines now come in 3 colour temperatures (2700K, 3000K and 4000K), and each colour option comes with a standard light quality of CRI90+.

Illumination that thinks for you

Using a DALI-based lighting control system, Modular now offers smart profile lighting solutions that incorporate 3 types of miniature sensors: motion, daylight and infrared. By integrating sensors, our profiles are programmed to regulate light levels based on ambient light, time of day and/or presence in rooms. The result is maximum comfort, and energy savings of up to 75%.

























SLD50

versions	SLD50 poly out SLD50 (high) poly in SLD50 (high) office compliant SLD50 naked SLD50 (high) eyeball
colours	anodized alu, anodize champagne, white struc, black struc, gold (only for SLD50 naked inner profile)
output*	poly out: 555lm – 8W (per LED line) poly in: 539lm – 8W (per LED line) high poly in: 499lm – 8W (per LED line) office compliant: 728lm – 8W (per LED line) high office compliant: 696lm – 8W (per LED line) naked: 1454lm – 26W eyeball: 544lm – 8W eyeball naked: 622lm – 7.5W
cct	2700К, 3000К, 4000К
cri	90+
optics	poly, prismatic poly, 25° (eyeball)
dimming	1-10V, pushdim, dali, trailing edge (eyeball) (GI)
adjustability	h 360° v30° (eyeball)
-	
more info?	supermodular.com/en/sld50-naked supermodular.com/en/sld50-office-compliant

supermodular.com/en/sld50-office-compliant supermodular.com/en/sld50-poly-in supermodular.com/en/sld50-poly-out supermodular.com/en/sld50-high conflaurator.supermodular.com A member of our popular SLD family, SLD50 is a thin, attractive (50 mm wide) variant. To complement its linear light, designers can incorporate Modular's Eyeball, a small yet highly powerful, adjustable spot that can be rotated 360° and adjusted 30° in both directions. Its sleek design makes SLD50 a perfect solution for offices, as well as for private homes and hospitality environments.

The newest member of our gang

With the SLD50 naked you can think up your own configuration: with different outer and inner profiles in different colour combinations, including the newest addition champagne, 4 possible mountings, the naked linear LED tubes that come in 3 different lengths and the option to add 1 or 2 accent lights, in the form of our naked Eyeball luminaires. The warm colour options for the inner profiles (gold and champagne) make sure these luminaires are ideal to be used in domestic or hospitality settings.

Always aim high

If more powerful light combined with the same brilliant esthetics of SLD50 naked is your desire, SLD50 high fulfills it. Perfect for a space in which users require an extra degree of visual comfort. Its deep recessed light units provide powerful luminance, the perfect fit for an office looking to add architectural feel to its ambiance. Available in SLD50 colours, trimless, in a surfacemounted, suspended and recessed version, and with flange, for the recessed version only.



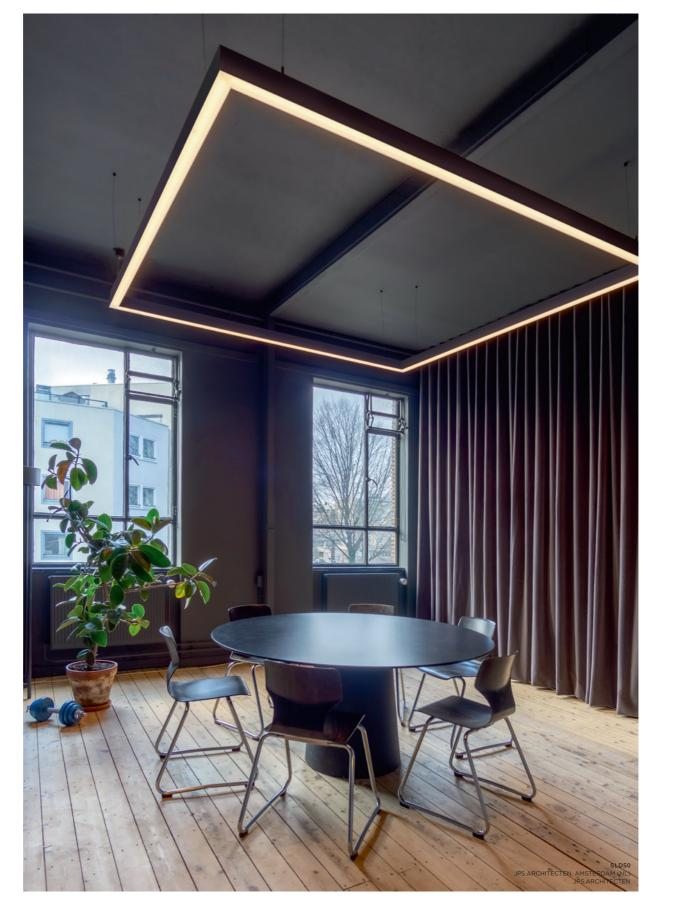







































213











MP78

versions	3 light modules: MP78 LED line MP78 LED spot MP78 Rektor
colours	white struc, black struc
output*	LED line: 575lm/LED line – 8W LED spot: 1106lm – 13W Rektor: 900lm – 13W
cct	2700K, 3000K, 4000K
cri	90+
optics	poly diffuse Rektor & LED spot: 25°, 40°
dimming	1-10V, dali, pushdim (GI/GE)
adjustability	h 360° v 90° (Rektor)
-	

more info? supermodular.com/en/mp78 configurator.supermodular.com MP78 is one of the thinnest profiles on the market. In combination with LED lines, LED spotlights or the directional spotlight Rektor, the MP78 is your ideal ally for any project in which you wish to provide both basic and accent lighting with a single fixture.

Versatile lighting

MP78 is a LED designated profile. For general lighting, use LED lines. For accent lighting, LED spotlights are available in warm or neutral white, in single or double lamp modules. With its sleek looks, the Rektor directional surface-mounted spotlight is a perfect match for the MP78 and makes the profile particularly versatile.

Ingenious and sleek

Its 78mm width and 36mm height makes it a very slim fixture. An ingenious detail is that the heat is automatically conducted away by the aluminium housing. The standard finishes are a white or black structure. You can also create your own colour combinations by choosing a base plate and top plate in different colours. MP78 can be either surface mounted or suspended.





















BOLD

Design - Studio Kees

colours black struc, white struc output* 818/m – 11W cct 2700K, 3000K cri 90+ dimming trailing edge dimmable, 1-10V/pushdim (GI) -

more info? supermodular.com/en/bold

It doesn't take gaudy or pretentious to attract attention. Strong lines, oblique angles, an element of motion and a hidden source of light make Bold a true statement. Bold was designed in close collaboration with the Rotterdambased designer Studio Kees.

A paradox in luminaires

Inspired by the works of Escher as well as some of the most fearless architectural feats of modern times, Bold manipulates perspective to blend in and stand out at the same time. A Bold fixture is the epitome of daring while playing in harmony with the other stylistic elements of your residential or hospitality space.

Audacious from every angle

Bold can be mounted to a wall in a vertical or horizontal position and flipped around 180 degrees – even after installation of the wall plate. Installation is a simple process, with no screws visible thanks to a flush-fitted magnetic cover plate. The shape and light effect also changes depending on perspective, as the single light source is artistically hidden within the frame of the fixture and directs its light toward the opposite plane of the wall.

No visible screws

Thanks to the magnetic coverplate, fixation of the screws can be done inside the fixture. Thin design-gap visible along one side.
















DENT

Design - Jeffrey Huyghe

versions small, medium & large colours black struc, white struc output* small: 413Im – 7.8W medium: 729Im – 17.6W large: 833Im – 17.6W cct 2700K, 3000K cri 90+ dimming trailing edge, 1-10V, pushdim, dali (GE)

more info? supermodular.com/en/dent

This is the luminaire with a playful personality. Looking one way, and then another. Its design is enigmatic, as is the light it provides. And then there's what can be done with it, and where. Alone on a residential wall, it's minimalistic and beautiful. Together in a large public space, they become an artful lightscape with puzzling lines and angular paths.

A twofold design, one art installation


Dent is an excellent candidate for an art installation that demands minimalistic beauty, originality and function. One, two, or even several units of different shapes and colours can be combined in wildly playful patterns and landscapes that enhance the mathematical cleverness and playfulness of the design.

Endless applications, endless play

Dent is an ultra-thin (25mm) wall fixture that fits in a number of residential and hospitality environments. Narrow hallways, large spaces, cozy spaces, walls of any dimension. Our minimalistic fixture with an edge is ready to play.

Playful modularity for more than light

Dent comes in three sizes. Small comes as a square, medium and large are rectangular. Create mind-boggling artistic landscapes with this geometrical design. Squares, rectangles, bigger rectangles, lines. As the name suggests, Dent's body is slightly indented, adding to the depth of any configuration.


















C


SULFER

versions	Sulfer
colours	black struc, white struc
output*	413lm - 8W
cct	2700K, 3000K
cri	90+
dimming	trailing edge dimmable (GI)
ip	55
-	
more info?	supermodular.com/en/sulfer

Sulfer is a minimalist square-shaped fixture. The cast aluminium luminaire brings a modern accent to walls, whether in- or outside (IP54) homes, hotels, restaurants, etc. By default, Sulfer diffuses a wide beam (flood), yet the fixture comes optionally with additional beam angle plates (medium and small) to let you customize the beam. Since the diffuser is recessed into the casing, Sulfer shines indirect light, ensuring you will never be blinded by its beam.














TRAPZ

colours	black struc-gold, cacao bronze-black, metallic blue-alu, silky grey-champagne, white struc-champagne
output*	587lm – 9W
cct	2700K
cri	90+
dimming	trailing edge dimmable
-	
more info?	supermodular.com/en/tranz

With their indirect lighting and subtle shadow effects, wall fixtures are undoubtedly atmosphere creators. Trapz, our organic interpretation inspired by a trapezium, is no different. The flattened cylinder has been finished with two oblique openings, which allow you to see the contrasting interior of the luminaire and immediately create an unusual chiaroscuro effect.






















DUELL *wall*


colours	black struc-gold, cacao bronze-black, metallic blue-alu, silky grey-champagne, white struc-champagne
output*	775lm - 14W
cct	2700K
cri	90+
dimming	trailing edge, 1-10V, pushdim (Gl)
-	
more info?	supermodular.com/en/duell-wall

With its gentle curves, Duell gives every room a softer touch. As a wall luminaire, Duell creates a wide fan of light on the wall, both upwards and downwards. The double-walled housing allows you to play with colour, bringing a more authentic feel into the room.











MODULAR LIGHTING INSTRUMENTS - HEADQUARTERS

Armoedestraat 71 8800 Roeselare Belgium welcome@supermodular.com - www.supermodular.com

SALES NETWORK

For an updated list please visit www.supermodular.com/en/company/dealers

175

94, 177, 179, 198, 212

PHOTO REFERENCES

Antoine Martel Beeldcollectief BOA Cedric H

BOA	41, 42, 44, 45, 53, 54, 55, 60,61, 62, 66, 68, 71, 72, 78, 84, 88, 102, 108, 109, 114, 116, 117, 132, 136, 158, 159, 164, 232, 238
Cedric Helsly	114
De Maatwerker	50
Dion Robenson	222
Enrico Veronese	176
Grégory Copitet	242
Jan Buteijn	139
Jan Luijk	138, 182, 223
Jan Opdekamp	verso cover, 2
Jim Van Loo	74, 79, 81, 82, 92, 98, 100, 103, 126, 130, 140, 161, 200
Koen Devloo	160
Lenzer	184, 218
Luc Boegly	170, 174, 175, 178
Maister	152
Nicole Rodenburg	213, 254
Peter Baas	120, 245
Philip Braem	80, 81, 98, 99, 128, 142, 214, 236
Rick Geenjaar	90,177
Sarah Wijzenbeek	168
Studio Flusser	178
Torsten Karpf - Foto Thome	101
Gwen Mustamu	124, 201, 247, 250, 252
William Henrion	52
Wouter Van der Sar	99, 134, 139, 141, 198, 201, 216, 240, 247, 248

© 2021 Modular Lighting Instruments - all rights reserved

Modular L.I. reserves the right to alter material, dimensions and characteristics without prior notice. This catalogue replaces all previous catalogues.

Read installation instructions carefully. Technical information on the installation instruction has precedence over the information in the catalogue and the legend.

Our general terms and conditions shall apply notwithstanding any stipulation to the contrary to all the orders and agreements with Modular L.I.

You can obtain a copy of these conditions on demand.

Symbols legend



ceiling application recessed mounting



ceiling application surface mounting



ceiling application suspended mounting

wall application surface mounting



connected lighting compatible info.supermodular.com/en/connected-lighting



connected lighting compatible info.supermodular.com/en/connected-lighting



Get inspired. Follow us.

@SUPERMODULAR

We love to share our love for light and beauty. Join us on Instagram or Pinterest and stay inspired.

